

Report for Distribution dated Oct 16, 2024



Global Corporate Trust *http://pivot.usbank.com/*





October 2024

Canterbury Finance No.5 PLC

Analyst	Henry Boateng henry.boateng@usbank.com +44 207 330 2355	U.S. Bank Global Corporate Trust Address	5th Floor 125 Old Broad Street London, EC2N 1AR
Distribution Date	16-Oct-24	U.S. Bank Global Corporate Trust Website	https://pivot.usbank.com
General Informatio	n	Content	
Interest Payment Date:	16-Oct-24	Deal Summary Deal Performance Summary - Last 4 IPD	2 3
Prior Interest Payment Date:	16-Sep-24	Collateral Performance Graphs Delinquencies Graphs	4 5
Next Interest Payment Date:	18-Nov-24	Deal Counterparties Note Distribution Detail	6 7
Distribution Count:	26	Note Interest Reconciliation - Accrual Note Interest Reconciliation - Deferred	8 9
Closing Date:	4-Aug-22	Note Principal Reconciliation Residual Certificates	10 11
Final Maturity Date:	16-May-59	Ratings Information Cash Reconciliation	12 13
Interest Determination Date:	9-Oct-24	Other Required Information Mortgage Principal Analysis	14 15
Next Interest Determination Date:	11-Nov-24	Principal Deficiency Ledger Reserve Fund Ledger	16 17
Index:	Compounded Daily SONIA	Reserve Funds and Principal Allocation Swap Transaction Details	18 19
Currency:	GBP (£)	Triggers Portfolio Performance Collateral Report Prepayment Rate (CPR) Priority of Payments Portfolio Analysis	20-21 22-23 24-25 26 27-33 34-42





Monthly Investor Report

October 2024

					Deal Summary					
Notes	Original Principal Balance	Credit Enhancement on Closing		RS Initial ings	Outstanding Principal Balance	Pool Factor	Current Credit Enhancement		S Current	Fitch/DBRS Watch
Class A1 Notes	589,732,000.00	15.50%	AAA	AAA	43,862,782.26	0.074377	26.06%	AAA	AAA	
Class A2 Notes	518,446,000.00	15.50%	AAA	AAA	518,446,000.00	1.000000	26.06%	AAA	AAA	
Class Z Notes	187,936,000.00	1.00%	NR	NR	187,936,000.00	1.000000	1.01%	NR	NR	
Class X Notes	12,961,000.00	0.00%	NR	NR	0.00	0.000000	0.00%	NR	NR	

Total

1,309,075,000.00

750,244,782.26





Monthly Investor Report

	Dea	al Performance Summa	ry - Last 4 IPD		
	Cut off	IPD 23	IPD 24	IPD 25	IPD 20
Delinquencies					
1-2 Months in Arrears		1.59%	1.32%	2.27%	1.72%
2-3 Months in Arrears		0.32%	0.49%	0.48%	0.45%
3-4 Months in Arrears		0.35%	0.24%	0.31%	0.219
4+ Months in Arrears		0.81%	1.10%	1.20%	1.17%
Excess Spread					
Amount during Period		1,166,931.98	801,667.82	830,151.87	907,462.3
Percentage of Pool (Annualised)		1.83%	1.27%	1.32%	1.45%
Constant Prepayment Rate (CPR)					
Period		24.37%	13.63%	7.76%	7.349
Since Cut off		23.97%	23.40%	22.74%	22.22
Principal Payment Rate (PPR)					
Total Principal Payments in Period		6,151,749.41	6,164,855.08	3,330,001.11	5,198,116.0
Principal Cut off Balance	1,295,980,865.99	764,804,620.47	758,639,765.39	755,309,764.28	750,111,648.2
Percentage of Cut off Balance (%)		0.80%	0.81%	0.44%	0.699
Payment Rate					
Percentage of Interest Due (%)		100.00%	100.00%	100.00%	100.009
Cumulative Losses					
Percentage of Initial Principal Balance (%)		0.00%	0.00%	0.00%	0.009

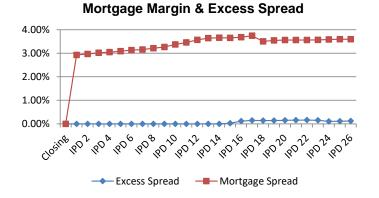


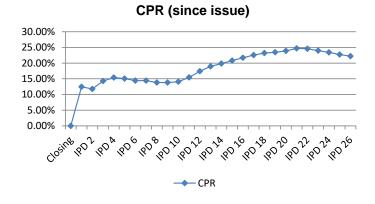


Monthly Investor Report

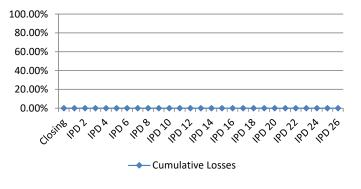
October 2024

Collateral Performance Graphs

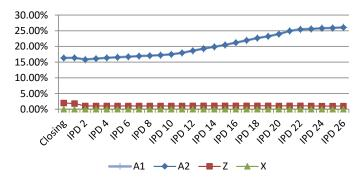
















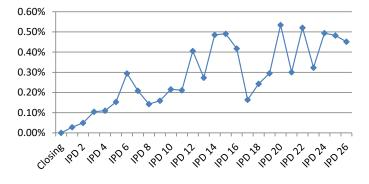
Monthly Investor Report

October 2024

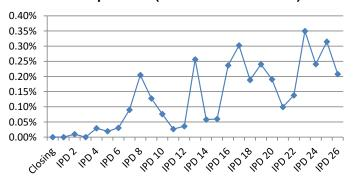
Delinquencies Graphs

Delinquencies (1-2 Months in Arrears) 2.50% 2.00% 1.50% 1.00% 0.50% 0.00% 18076 1PD6 1P0 18 18020 closing 18022 18036 RO RO LO LO LO LA 19024 ~ 40² 40²

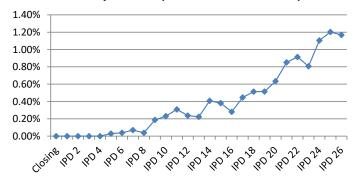
Delinquencies (2-3 Months in Arrears)



Delinquencies (3-4 Months in Arrears)



Delinquencies (4+ Months in Arrears)







Monthly Investor Report

October 2024

	D	eal Counterpa						
			DBRS			Fitch		
Role	Counterparty	Long- Term	Short- Term	Rating Trigger	Long- Term	Short- Term	Rating Trigger	comments
ssuer	Canterbury Finance No.5 PLC							
Holdings	Canterbury Finance Holdings No.5 Limited							
Servicer	OneSavings Bank PLC							
Seller	OneSavings Bank PLC							
Cash Manager	U.S. Bank Global Corporate Trust Limited							
Swap Provider	Banco Santander, S.A.	A(High)	R-1(Middle)	A	A-	F2	A/F1	
ssuer Account Bank	Elavon Financial Services DAC, UK Branch			A	A+	F1	A/F1	
Security Trustee	U.S. Bank Trustees Limited							
Note Trustee	U.S. Bank Trustees Limited							
Principal Paying Agent	Elavon Financial Services DAC, UK Branch							
Agent Bank	Elavon Financial Services DAC, UK Branch							
Registrar	Elavon Financial Services DAC, UK Branch							
Corporate Services Provider	CSC Capital Markets UK Limited							
Back-up Servicer Facilitator	CSC Capital Markets UK Limited							
Share Trustee	CSC Corporate Services (UK) Limited							
Arranger	Merrill Lynch International							

Pursuant to the Subscription Agreement, OSB, (in its capacity as originator for the purposes of (i) the UK Securitisation Regulation and (ii) under the Transaction Documents in connection with the EU Securitisation Regulation) will undertake to the Lead Manager and the Arranger that it will (i) retain on an ongoing basis the Retained Interest in accordance with (i) the UK Retention Requirement and (ii) the EU Retention Requirement (subject to the Retained Interest), (ii) comply with the disclosure obligations under Article 7(I)(e)(iii) of the UK Securitisation Regulation by confirming the risk retention of the Seller as contemplated by Articles 6(1) and 6.3(a) of the UK Securitisation Regulation, (iii) not sell, hedge or otherwise mitigate (and shall procure that none of its affiliates shall sell, hedge or otherwise mitigate) the credit risk under or associated with the Retained Interest except to the extent permitted under the UK Securitisation Regulation are swould be permitted as determined in accordance with Article 6 of the EU Securitisation Regulation as required for the purposes of Article 5(1)(d) of the EU Securitisation Regulation and (iv) not change the manner or form in which it holds the Retained Interest. As at the Closing Date, such retention requirement will be satisfied by OSB retaining no less than 5 per cent. of the manner in which such interest is held will be notified to the Noteholders.





Monthly Investor Report

	Note Distribution Detail								
Notes	ISIN / Common Code	Original Principal Balance	No. Of Notes	Beginning Principal Balance	Total Principal Distribution	Ending Principal Balance	Total Interest Distribution	Note Placement	
Class A1 Notes	XS2497072285 / 249707228	589,732,000.00	5,897	49,060,898.29	5,198,116.03	43,862,782.26	252,408.24	Public	
Class A2 Notes	XS2497073176 / 249707317	518,446,000.00	5,184	518,446,000.00	0.00	518,446,000.00	2,709,910.14	Public	
Class Z Notes	XS2497073333 / 249707333	187,936,000.00	1,879	187,936,000.00	0.00	187,936,000.00	0.00	Public	
Class X Notes	XS2497073507 / 249707350	12,961,000.00	130	0.00	0.00	0.00	0.00	Public	
Total		1,309,075,000.00	13,091	755,442,898.29	5,198,116.03	750,244,782.26	2,962,318.38		





Monthly Investor Report

October 2024

Note Interest Reconciliation - Accrual								
Notes	ISIN / Common Code	Method	Days	Beginning Principal Balance	Rate of Interest	Total Interest Accrued	Other Interest	Total Interest Distribution
Class A1 Notes	XS2497072285 / 249707228	Actual/365 (Fixed)	30	49,060,898.29	6.25950%	252,408.24	0.00	252,408.24
Class A2 Notes	XS2497073176 / 249707317	Actual/365 (Fixed)	30	518,446,000.00	6.35950%	2,709,910.14	0.00	2,709,910.14
Class Z Notes	XS2497073333 / 249707333	Actual/365 (Fixed)	30	187,936,000.00	0.00000%	0.00	0.00	0.00
Class X Notes	XS2497073507 / 249707350	Actual/365 (Fixed)	30	0.00	9.95950%	0.00	0.00	0.00

755,442,898.29	2,962,318.38	0.00	2,962,318.38

Total





Canterbury Finance No.5 PLC

Monthly Investor Report

	Note Interest Reconciliation - Deferred							
Notes	ISIN / Common Code	Beginning Deferred Interest	Interest Accrued on Deferred Interest	Current Period Deferred Interest	Deferred Interest Payments	Ending Deferred Interest		
Class A1 Notes	XS2497072285 / 249707228	0.00	0.00	0.00	0.00	0.00		
Class A2 Notes	XS2497073176 / 249707317	0.00	0.00	0.00	0.00	0.00		
Class Z Notes	XS2497073333 / 249707333	0.00	0.00	0.00	0.00	0.00		
Class X Notes	XS2497073507 / 249707350	0.00	0.00	0.00	0.00	0.00		
Total		0.00	0.00	0.00	0.00	0.00		





Monthly Investor Report

October 2024

		Note Principal Reconcili	ation		
Notes	Beginning Principal Balance	Total Principal Distribution	Ending Principal Balance	Credit S Original (1)	Support Current (2)
Class A1 Notes	49,060,898.29	5,198,116.03	43,862,782.26	15.50%	26.06%
Class A2 Notes	518,446,000.00	0.00	518,446,000.00	15.50%	26.06%
Class Z Notes	187,936,000.00	0.00	187,936,000.00	1.00%	1.01%
Class X Notes	0.00	0.00	0.00	0.00%	0.00%

Total

5,198,116.03

750,244,782.26

(1) Determined as follows: Original Principal Balance of all subordinate classes plus General Reserve Fund/Total Original Principal Balance

(2) Determined as follows: Ending Principal Balance of all subordinate classes plus General Reserve Fund/Total Ending Principal Balance

755,442,898.29





Monthly Investor Report

	Residual Certifi	cates
Notes	ISIN / Common Code	Total Amount Distribution
RC1 Residual Certificates	XS2497074653 / 249707465	907,462.38
RC2 Residual Certificates	XS2497074901 / 249707490	0.00
ERC Certificates	XS2497074497 / 249707449	53,952.59
Total		961,414.97





Monthly Investor Report

October 2024

		R	atings Inform	ation	
		Original Rat	ings	Ratings Change	/ Change Date ¹
Notes	ISIN / Common Code	Fitch	DBRS	Fitch	DBRS
Class A1 Notes	XS2497072285 / 249707228	AAA	AAA		
Class A2 Notes	XS2497073176 / 249707317	AAA	AAA		
Class Z Notes	XS2497073333 / 249707333	NR	NR		
Class X Notes	XS2497073507 / 249707350	NR	NR		

¹ Changed ratings provided on this report are based on information provided by the applicable rating agency via electronic transmission. It shall be understood that this transmission will generally have been provided to U.S. Bank Trustees Limited within 30 days of the payment date listed on this statement. Because ratings may have changed during the 30 day window, or may not be being provided by the rating agency in an electronic format and therefore not being updated on this report, U.S. Bank Trustees Limited recommends that investors obtain current rating information directly from the rating agency.





Monthly Investor Report

Cash Reconciliation

Available Revenue Receipts		Amount
(a) Revenue Receipts (excluding ERC Income)	2,441,701.36	(see
ERC Income	0.00	
(b) Interest accrued on the Issuer Accounts	52,184.69	
(c) Swap Amounts	3,033,731.32	
(d) On the Final Redemption Date only, the General Reserve Fund	0.00	Distribu
(e) General Reserve Fund Excess Amount	33,300.01	Intere
(f) Reconciliation Amounts	0.00	Princ
(g) Deposit Account	0.00	
(h) Optional Purchase Price	0.00	
(i) Other net income of the Issuer	0.00	Other Di
(j) Item (e) of the Pre-Enforcement Redemption PoP	0.00	Issue
less:		Cred
(k) Payment of certain monies which belong to third parties	0.00	Cred
(I) Tax payments	0.00	Surp
(m) Third Party Amounts	0.00	Resi
(n) Early Repayment Charges	53,952.59	Princ
Available Revenue Receipts	5,506,964.79	Surp
Available Redemption Receipts		
(a) Redemption Receipts	5,198,116.03	
(b) Principal Deficiency Ledger	0.00	
(c) Enhanced Amortisation Amounts	0.00	
(d) Reconciliation Amounts	0.00	
(e) The amount paid into the Deposit Account on the Closing Date	0.00	
Available Redemption Receipts	5,198,116.03	
General Reserve Fund Liquidity Release Amount	0.00	
Total Available Collections	10,705,080.82	Total Di

Distributions	
Amounts Distributed by the Issuer	
(see Other Required Information page for further detail)	
Amounts Distributed by the Issuer	1,637,084.03
Distributions to Noteholders	
Interest Distribution	2,962,318.38
Principal Distribution	5,198,116.03
Distributions to Noteholders	8,160,434.41
Other Distributions	
Issuer Profit Amount	100.00
Credit to the PDL	0.00
Credit to General Reserve Fund Ledger	0.00
Surplus to credit to the Deposit Account	0.00
Residual Certificates	907,462.38
Principal Addition Amounts	0.00
Surplus applied as Available Revenue Funds	0.00
Other Distributions	907,562.38

Distributions

10,705,080.82





Monthly Investor Report

		Other Requ	ired Information
		-	
Α	mounts Distributed by the Issuer		
Note Trustee		0.00	
Security Trustee		0.00	
Agent Bank		0.00	
Registrar		0.00	
Paying Agent		0.00	
Cash Manager		0.00	
Servicer		124,253.76	
Back-Up Servicer Facilitator		0.00	
Corporate Services Provider		38,630.76	
Issuer Account Bank		0.00	
Securitisation Repository		0.00	
Third Parties		0.00	
Transfer Costs		0.00	
Swap Counterparty		1,474,199.51	
	Amounts Distributed by the Issuer	1,637,084.03	

Revenue Receipts	
Total interest receipts	2,376,003.36
Total fees	1,895.00
Total expenses	9,850.41
Total ERC	53,952.59
Total Revenue Recoveries	0.00
	2,441,701.36





Monthly Investor Report

Mortgage Pri	ncipal Analysis	
	Current Period	Since Issue
Opening mortgage principal balance - close		1,295,980,865.99
Opening mortgage principal balance - current	755,309,764.28	
Total opening mortgage principal balance	755,309,764.28	1,295,980,865.99
Unscheduled payments (Redemptions)	5,114,474.46	542,761,544.79
Scheduled payments	83,641.57	3,107,672.95
Principal Losses	0.00	0.00
Principal Recoveries	0.00	0.00
Closing mortgage principal balance	750,111,648.25	750,111,648.25





Monthly Investor Report

October 2024

Principal Deficiency Ledger

Current Period Principal Deficiency				
	Beginning PDL Balance	Deficiency Allocation	PDL Repayment	Ending PDL Balance
Class Z Notes PDL	0.00	0.00	0.00	0.00
Class A2 Notes PDL	0.00	0.00	0.00	0.00
Class A1 Notes PDL	0.00	0.00	0.00	0.00
Total	0.00	0.00	0.00	0.00

U S Bank Global Corporate Trust http://pivot.usbank.com/





	Reserve Fund Ledger			
	Reserve Fulld Ledger			
		Credits	Debits	
Issuer Profit Ledger				
Original Issuer Profit Ledger Amount	0.00			
Issuer Profit Ledger Amount as at Close / Previous IPD	2,500.00			
Issuer Profit Ledger Required Amount per Current IPD	100.00			
Top ups on IPD	100100	100.00		
Drawings		100100	0.00	
Closing Balance	2,600.00			
General Reserve Fund				
Original General Reserve Fund Amount	12,961,140.00			
General Reserve Fund Amount as at Close / Previous IPD	7,587,728.99			
General Reserve Fund Required Amount per Current IPD	7,554,428.98			
Top ups on IPD		0.00		
Drawings			33,300.01	
Closing Balance	7,554,428.98			
Deposit Account				
Original Deposit Account Amount	0.00			
Deposit Account Amount as at Close / Previous IPD	0.00			
Top ups on IPD		0.00		
Drawings			0.00	
Closing Balance	0.00			





Monthly Investor Report

Reserve Funds and Principal Allocation	
<u>General Reserve Fund</u> (a) on any Interest Payment Date up to (but excluding) the Final Redemption Date: (i) if a General Reserve Fund Amortising Trigger Event has not occurred prior to the Calculation Date immediately preceding such Interest Payment Date, an amount equal to 1.0 per cent. of the then aggregate current Principal Amount Outstanding of the Class A Notes to the Class Z Notes on that Interest Payment Date before the application of the Pre-Enforcement Redemption Priority of Payments; and	7,554,428.98
(ii) if a General Reserve Fund Amortising Trigger Event has occurred prior to the Calculation Date immediately preceding the Interest Payment Date, an amount equal to 1.0 per cent. of the then aggregate current Principal Amount Outstanding of the Class A Notes to the Class Z Notes on the Interest Payment immediately preceding the occurrence of a General Reserve Fund Amortising Trigger Event occurring; and	0.00
(b) on each Interest Payment Date on and following the Final Redemption Date, zero;	0.00

Principal Addition Amount

Principal Addition Amount	0.00
Senior Expenses Deficit	0.00
Amounts due on the Revenue Waterfall from item [(a)] to [(f)] and [(g)]	4,599,502.41
Available Revenue Receipts & Liquidity Release Amount	5,473,664.78

Principal Addition Amount





Monthly Investor Report

October 2024

Swap Transaction Details

Fixed Rate Issuer to Swap Counterparty	
Period Start Date (included)	16-Sep-24
Period End date (excluded)	16-Oct-24
Day Count Fraction	0.082
Fixed Rate	2.41000%
Swap Notional Amount	744,236,269.00
Total Swap Payment by Issuer to Swap Counterparty	1,474,199.51
Floating Rate Swap Counterparty to Issuer	
Period Start Date (included)	16-Sep-24
Period End date (excluded)	16-Oct-24
Day Count Fraction	0.082
Floating Rate	4.95950%
Swap Notional Amount	744,236,269.00
Total Swap Payment by Swap Counterparty to Issuer	3,033,731.32
Net Payment Due (Issuer/Swap Counterparty)	-1,559,531.81





October 2024

Canterbury Finance No.5 PLC





October 2024

Canterbury Finance No.5 PLC

			Triggers						
(g)	(g) if the Issuer (or its directors or shareholders) initiates or consents to judicial proceedings relating to itself under any applicable liquidation, insolvency, composition, reorganisation or other similar laws or makes a conveyance or assignment for the benefit of, or enters into any composition or other arrangement with, its creditors generally (or any class of its creditors) or takes steps with a view to obtaining a moratorium in respect of any of its indebtedness or any meeting is convened to consider a proposal for an arrangement or composition with its creditors generally (or any class of its creditors).								
Man	datory Redemption of the Notes								
	8.3 (a) Optional Purchase Price received			No					
	8.3 (b) Ten Per cent clean up call			No					
	8.4 Taxation or Other Reasons	Current 750,111,648.25	Trigger 129,611,400.00	No					





Monthly Investor Report

		This Period				Last Period				
	No.	Balance	Arrears	%	No.	Balance	Arrears	%		
Total										
No. of Loans Paying => Monthly CMS	2,995	732,133,761.68	83,162.80	97.60%	3,008	733,101,520.53	106,904.92	97.06%		
No. of Loans Paying => 75% Monthly CMS	1	461,103.48	1,322.25	0.06%	3	1,661,971.57	9,092.15	0.22%		
No. of Loans Paying < 75% Monthly CMS	3	379,127.09	12,362.13	0.05%	8	1,353,951.67	30,703.90	0.18%		
No. of Loans That Made No Payment	57	17,137,656.00	360,543.25	2.28%	63	19,192,320.51	340,304.60	2.54%		
Total	3,056	750,111,648.25	457,390.43	100.00%	3,082	755,309,764.28	487,005.57	100.00%		
% Original Principal Balance				56.49%				56.57%		
% Outstanding Principal Balance				97.60%				97.06%		
1 to 2 Months										
No. of Loans Paying => Monthly CMS	27	9,601,649.08	39,106.32	1.28%	23	7,682,022.25	31,470.39	1.02%		
No. of Loans Paying => 75% Monthly CMS	1	461,103.48	1,322.25	0.06%	1	1,379,703.50	9,073.15	0.18%		
No. of Loans Paying < 75% Monthly CMS	0	0.00	0.00	0.00%	0	0.00	0.00	0.00%		
No. of Loans That Made No Payment	7	2,834,668.70	9,766.29	0.38%	25	8,058,418.77	25,695.26	1.07%		
Total	35	12,897,421.26	50,194.86	1.72%	49	17,120,144.52	66,238.80	2.27%		
% Original Principal Balance				1.00%				1.32%		
% Outstanding Principal Balance				1.72%				2.27%		
2 to 3 Months										
No. of Loans Paying => Monthly CMS	4	984,340.15	8,620.34	0.13%	6	1,152,861.75	13,694.91	0.15%		
No. of Loans Paying => 75% Monthly CMS	0	0.00	0.00	0.00%	0	0.00	0.00	0.00%		
No. of Loans Paying < 75% Monthly CMS	0	0.00	0.00	0.00%	0	0.00	0.00	0.00%		
No. of Loans That Made No Payment	6	2,403,727.65	19,252.62	0.32%	6	2,486,948.87	36,170.52	0.33%		
otal	10	3,388,067.80	27,872.96	0.45%	12	3,639,810.62	49,865.43	0.48%		
% Original Principal Balance				0.26%				0.28%		
% Outstanding Principal Balance				0.45%				0.48%		





Monthly Investor Report

October 2024

			Portfolio Perfor	mance				
As at: 30/09/2024								
	No.	This F Balance	Arrears	%	No.	Last Period Balance Arrears		%
3 to 4 Months	110.	Dalance	Alleais	/6	110.	Dalance	Alleals	78
No. of Loans Paying => Monthly CMS	1	414,386.03	5,277.20	0.06%	4	734,276.02	12,268.10	0.10%
No. of Loans Paying => 75% Monthly CMS	0	0.00	0.00	0.00%	0	0.00	0.00	0.00%
No. of Loans Paying < 75% Monthly CMS	0	0.00	0.00	0.00%	0	0.00	0.00	0.00%
No. of Loans That Made No Payment	6	1,145,785.02	22,520.51	0.15%	5	1,641,276.41	16,977.51	0.22%
Total	7	1,560,171.05	27,797.71	0.21%	9	2,375,552.43	29,245.61	0.31%
% Original Principal Balance				0.12%				0.18%
% Outstanding Principal Balance				0.21%				0.31%
4+ Months								
No. of Loans Paying => Monthly CMS	5	769,297.73	19,036.65	0.10%	9	2,142,469.51	38,016.80	0.28%
No. of Loans Paying => 75% Monthly CMS	0	0.00	0.00	0.00%	0	0.00	0.00	0.00%
No. of Loans Paying < 75% Monthly CMS	2	249,271.91	11,583.40	0.03%	5	836,531.42	30,703.90	0.11%
No. of Loans That Made No Payment	26	7,740,089.34	304,311.08	1.03%	22	6,097,246.30	255,252.81	0.81%
Total	33	8,758,658.98	334,931.13	1.17%	36	9,076,247.23	323,973.51	1.20%
% Original Principal Balance				0.68%				0.70%
% Outstanding Principal Balance				1.17%				1.20%

NB: The Administrator does not report Days in Arrears but Month in Arrears as referred to by the deal documentation



As at: 30/09/2024



Canterbury Finance No.5 PLC

Monthly Investor Report

October 2024

Collateral Report

At Close This Period Last Period Original Principal Balance as at close 1,295,980,865.99 Total Original Number of Loans 5,914 Outstanding Principal Balance as at prior month end 750,111,648.25 755,309,764.28 Total Current Number of Loans 3,082 3,056 Total number of performing loans 2,971 2,976 Total value of performing loans 723,507,329.16 723,098,009.48 Total number of 3+ months 40 45 Total value of 3+ months 10,318,830.03 11,451,799.66 Percentage 3+ months on Original Balance 0.80% 0.88% Percentage 3+ months on Outstanding Balance 1.38% 1.52% Total Value of Arrears Cases 26,604,319.09 32,211,754.80 85 Total Number of Arrears Cases 106 % Original Principal Balance 2.05% 2.49% % Outstanding Principal Balance 3.55% 4.26%





Monthly Investor Report

	Collateral Report	
s at: 30/09/2024		
	This Period	Last Period
REPOSSESSIONS		
Number of Repossessions this Period	0	0
Repossessions Cured	0	0
Total Number of Properties Unsold	0	0
Principal Balance Unsold	0.00	0.00
Principal Balance Cured	0.00	0.00
% Original Principal Balance	0.00%	0.00%
%Outstanding Principal Balance	0.00%	0.00%

	This Period	Last Period
SALES OF REPOSSESSIONS		
	Current Balance	Current Balance
Total Number of Repossessions Sold since close	0	0
Total Value of Property Sold	0.00	0.00
Value of Properties Repossessed this period	0.00	0.00
Cumulative Value of Properties Repossessed since close	0.00	0.00
Number of Properties sold this period	0	0
Value of Properties sold this period	0.00	0.00
Cumulative Loss on Sale	0.00	0.00
Cumulative Loss on Sale % of Original Principal Balance	0.00%	0.00%
Cumulative Redemption Shortfalls incurred	0.00	0.00
Period Losses	0.00	0.00
Cumulative Losses	0.00	0.00





	Prepayment Rate (CPR)		
		This Period	Last Period
Average Constant Prepayment Rate (CPR) Since Is	ssue with Calculation		
average CPR speed is calculated by first dividing the Scheduled Residential Mortgage Loan Principal Balar	nnualised percentage of principal prepaid in excess of scheduled repayments. The Current Residential Mortgage Loan Principal Balance (i.e. the actual balance) by the ce assuming no prepayments have been made (i.e. only scheduled repayments have hereby the exponent is the quantity twelve divided by the number of months since issue. ndred (100) to determine the Average CPR speed.	22.22%	22.74%
The calculation is expressed as follows: CPR_{Avg}	$= 100 \times \left[1 - \left(\left(\frac{Current \ Residential \ Mortgage \ Loan \ Principal \ Balance}{Scheduled \ Residential \ Mortgage \ Loan \ Principal \ Balance} \right)^{\frac{12}{months \ since}} \right) \right]$		
3 Month Periodical Constant Prepayment Rate (CF	R) with Calculation (Annualised)		
The Periodical CPR speed is calculated by first dividir the Scheduled Residential Mortgage Loan Principal B repayments have been made). This quotient is then r	essed as a periodical percentage of principal prepaid in excess of scheduled repayments. g the Current Residential Mortgage Loan Principal Balance (i.e. the actual balance) by alance in the period assuming no prepayments have been made (i.e. only scheduled aised to a power whereby the exponent is the quantity twelve divided by the number of e then multiply it by one hundred (100) to determined the Periodical CPR speed.	7.34%	7.76%
The calculation is expressed as follows: Period	$\text{ical CPR} = 100 \times \left[1 - \left(\left(\frac{Current Residential Mortgage Loan Principal Balance}{Scheduled Residential Mortgage Loan Principal Balance} \right)^{\frac{12}{months \ln p}} \right)^{\frac{12}{months \ln p}} \right]$	eriod)]	
	PP) with Calculation (Appualized)		
12 Month Periodical Constant Prepayment Rate (C	rk) with Calculation (Annualiseu)		
12 Month Periodical Constant Prepayment Rate (C Annualised Periodical CPR speed is the amount expro The Periodical CPR speed is calculated by first dividir the Scheduled Residential Mortgage Loan Principal B repayments have been made). This quotient is then	essed as a periodical percentage of principal prepaid in excess of scheduled repayments. g the Current Residential Mortgage Loan Principal Balance (i.e. the actual balance) by alance in the period assuming no prepayments have been made (i.e. only scheduled aised to a power whereby the exponent is the quantity twelve divided by the number of a then multiply it by one hundred (100) to determined the Periodical CPR speed.	24.85%	26.65%





Monthly Investor Report

vaila	ble Revenue Receipts	This IPD 5,506,964.79	Last IPD 5,605,555.6
(a)	first, in or towards satisfaction pro rata and pari passu according to the respective amounts thereof of:		
	(i) any fees, costs, charges, Liabilities, expenses and all other amounts then due to the Note Trustee and any Appointee under the provisions of the Trust Deed and the other Transaction Documents together with (if payable) VAT thereon as provided therein; and	0.00	1,800.00
	(ii) any fees, costs, charges, Liabilities, expenses and all other amounts then due to the Security Trustee and any Appointee under the provisions of the Deed of Charge and the other Transaction Documents together with (if payable) VAT thereon as provided therein;	0.00	1,800.00
(b)	second, in or towards satisfaction pro rata and pari passu according to the respective amounts thereof (in each case without double counting) of:		
	(i) any remuneration then due and payable to the Agent Bank, the Registrar and the Paying Agent and any fees, costs, charges, Liabilities and expenses then due to them under the provisions of the Agency Agreement, together with (if payable) VAT thereon as provided therein;		
	Agent Bank	0.00	0.00
	Registrar	0.00	0.00
	Paying Agent	0.00	1,000.00
	(ii) any amounts then due and payable to the Cash Manager and any fees, costs, charges, Liabilities and expenses then due under the provisions of the Cash Management Agreement, together with VAT (if payable) thereon as provided therein;	0.00	12,500.0
	(iii) any amounts then due and payable to the Servicer and any fees (including the Servicer Fee), costs, charges, Liabilities and expenses then due under the provisions of the Servicing Agreement, together with VAT (if payable) thereon as provided therein;	124,253.76	128,956.5
	(iv) any amounts then due and payable to the Back-Up Servicer Facilitator and any fees, costs, charges, Liabilities and expenses then due under the provisions of the Servicing Agreement, together with (if payable) VAT thereon as provided therein;	0.00	0.00
	(v) any amounts then due and payable to the Corporate Services Provider and any fees, costs, charges, Liabilities and expenses then due under the provisions of the Corporate Services Agreement, together with (if payable) VAT thereon as provided therein;	38,630.76	0.00
	(vi) any amounts then due and payable to the Issuer Account Bank and any fees, costs, charges, Liabilities and expenses then due under the provisions of the Bank Account Agreement, together with (if applicable) VAT thereon as provided therein; and	0.00	2,000.00
	(vii) if applicable, the fees, costs, liabilities and expenses of the securitisation repository or any other third-party website provider;	0.00	0.00





			October 2024
	Pre-Enforcement Revenue Priority of Payments		
	(i) any amounts due and payable by the Issuer to third parties and incurred without breach by the Issuer of the Transaction Documents to which it is a party (and for which payment has not been provided for elsewhere) and any amounts required to pay or discharge any liability of the Issuer for corporation tax of the Issuer (but only to the extent not capable of being satisfied out of amounts retained by the Issuer under item (e) below); and	0.00	21,000.00
	(ii) any Transfer Costs which the Servicer has failed to pay pursuant to Clause 18.3 of the Servicing Agreement;	0.00	0.00
(d)	fourth, to provide for amounts due on the relevant Swap Payment Date, to pay, in or towards satisfaction of any amounts due to the Swap Provider in respect of the Swap Agreement (including any termination payment due and payable by the Issuer to the extent it is not satisfied by the payment by the Issuer to the Swap Provider of any Replacement Swap Premium or from the Swap Collateral Account Priority of Payments but excluding, if applicable, any related Hedge Subordinated Amounts);	1,474,199.51	1,527,384.73
(e)	fifth, to pay the Issuer an amount equal to £100 to be retained by the Issuer as profit in respect of the business of the Issuer (the "Issuer Profit Amount");	100.00	100.00
(f)	sixth, to provide for amounts due on the relevant Interest Payment Date, to pay, pro rata and pari passu, interest due and payable on the Class A1 Notes and the Class A2 Notes;		
	Class A1 Notes Interest	252,408.24	278,533.99
	Class A2 Notes Interest	2,709,910.14	2,800,328.54
(g)	seventh, to credit the General Reserve Fund Ledger up to the General Reserve Fund Required Amount;	0.00	0.00
(h)	eighth, (so long as the Class A1 Notes or the Class A2 Notes remain outstanding following such Interest Payment Date), to credit the Class A Principal Deficiency Sub-Ledger in an amount sufficient to eliminate any debit thereon (such amounts to be applied in repayment of principal as Available Redemption Receipts);		
	Class A1 Notes PDL	0.00	0.00
	Class A2 Notes PDL	0.00	0.00
(i)	ninth, (so long as the Class Z Notes remain outstanding following such Interest Payment Date), to credit the Class Z Principal Deficiency Sub- Ledger in an amount sufficient to eliminate any debit thereon (such amounts to be applied in repayment of principal as Available Redemption Receipts);	0.00	0.00
(j)	tenth, to provide for amounts due on the relevant Interest Payment Date, to pay, pro rata and pari passu, interest due and payable on the Class CZ Notes;	0.00	0.00
(k)	eleventh, to provide for amounts due on the relevant Interest Payment Date, to pay in accordance with the terms of the Swap Agreement to the Swap Provider in respect of any Hedge Subordinated Amounts (to the extent not satisfied by payment to the Swap Provider by the Issuer of any applicable Replacement Swap Premium or from the Swap Collateral Account Priority of Payments);	0.00	0.00
(I)	twelfth, on any Interest Payment Date occurring on or after the Optional Redemption Date or the Final Redemption Date an amount equal to the lesser of: (i) all remaining amounts (if any); and	0.00	0.00





Monthly Investor Report

October	2024
---------	------

	Pre-Enforcement Revenue Priority of Payments				
	(ii) the amount required by the Issuer to pay in full all amounts payable under items (a) to (d) (inclusive) of the Pre-Enforcement Redemption Priority of Payments, less any Available Redemption Receipts (other than item (c) of the definition thereof) otherwise available to the Issuer, to be applied as Available Redemption Receipts;				
	nirteenth, to provide for amounts due on the relevant Interest Payment Date, to pay, pro rata and pari passu, interest due and payable on the dass X Notes;	0.00	0.00		
. ,	purteenth, to provide for amounts due on the relevant Interest Payment Date, to pay, pro rata and pari-passu, principal due and payable on the lass X Notes until the Principal Amount Outstanding on the Class X Notes has been reduced to zero;	0.00	0.00		
. ,	fteenth, on any Interest Payment Date falling within a Determination Period, all remaining amounts to be credited to the Deposit Account to be pplied on the next Interest Payment Date as Available Revenue Receipts; and	0.00	0.00		
F	ixteenth, on any Interest Payment Date prior to (but excluding) the Optional Redemption Date any excess amounts pro rata and pari passu as C1 Payments to the holders of the RC1 Residual Certificates and thereafter, any excess amounts pro rata and pari passu as RC2 Payments to the holders of the RC2 Residual Certificates.				
	RC1 Payments	907,462.38	830,151.87		
	RC2 Payments	0.00	0.00		
	Total paid	5,506,964.79	5,605,555.65		
Excess S	Spread (%) 0.00				

Excess Spread (%) 0.00 ERC Certificates 53,952.59





Monthly Investor Report

	Pre-Enforcement Redemption Priority of Payments	This IPD	Last IPD
vaila	ble Redemption Receipts	5,198,116.03	3,330,001.11
(a)	first, any Principal Addition Amounts to be applied to meet any Senior Expenses Deficit;	0.00	0.00
(b)	second, in or towards repayment, pro rata and pari passu, of principal amounts outstanding on the Class A1 Notes until the Principal Amount Outstanding on the Class A1 Notes has been reduced to zero;	5,198,116.03	3,330,001.11
(c)	third, in or towards repayment, pro rata and pari passu, of principal amounts outstanding on the Class A2 Notes until the Principal Amount Outstanding on the Class A2 Notes has been reduced to zero;	0.00	0.00
(d)	fourth, in or towards repayment, pro rata and pari passu, of principal amounts outstanding on the Class Z Notes until the Principal Amount Outstanding on the Class Z Notes has been reduced to zero;	0.00	0.00
(e)	fifth, any excess amounts as Available Revenue Receipts.	0.00	0.00
	Total paid	5,198,116.03	3,330,001.11





mou	nts and securities standing to the credit of each Swap Collateral Account	This IPD 0.00	Last IP 0.00
(a)	to pay an amount equal to any Swap Tax Credits received by the Issuer to the relevant Swap Provider;	0.00	0.00
(b)	prior to the designation of an Early Termination Date (as defined in the Swap Agreement, the Early Termination Date) in respect of the Swap Agreement, solely in or towards payment or discharge of any Return Amounts (as defined in the Swap Credit Support Annex), Interest Amounts and Distributions (as defined in the Swap Credit Support Annex), on any day, directly to the Swap Provider;	0.00	0.00
(c)	following the designation of an Early Termination Date in respect of the Swap Agreement where (A) such Early Termination Date has been designated following a Swap Provider Default or Swap Provider Downgrade Event and (B) the Issuer enters into a Replacement Swap Agreement in respect of the Swap Agreement on or around the Early Termination Date of the Swap Agreement, on the later of the day on which such Replacement Swap Agreement is entered into, the day on which a termination payment (if any) payable to the Issuer has been received and the day on which a Replacement Swap Premium (if any) payable to the Issuer has been received, in the following order of priority:		
	(i) first, in or towards payment of a Replacement Swap Premium (if any) payable by the Issuer to a replacement swap provider in order to enter into a Replacement Swap Agreement with the Issuer with respect to the Swap Agreement being terminated;	0.00	0.00
	(ii) second, in or towards payment of any termination payment due to the outgoing Swap Provider; and	0.00	0.00
	(iii) third, the surplus (if any) on such day to be transferred to the Deposit Account to be applied as Available Revenue Receipts;	0.00	0.00
(d)	following the designation of an Early Termination Date in respect of the Swap Agreement where: (A) such Early Termination Date has been designated otherwise than as a result of one of the events specified at item (c)(A) above , and (B) the Issuer enters into a Replacement Swap Agreement in respect of the Swap Agreement on or around the Early Termination Date of the Swap Agreement, on the later of the day on which such Replacement Swap Agreement is entered into, the day on which a termination payment (if any) payable to the Issuer has been received and the day on which a Replacement Swap Premium (if any) payable to the Issuer has been received, in the following order of priority:		
	(i) first, in or towards payment of any termination payment due to the outgoing Swap Provider;	0.00	0.00
	(ii) second, in or towards payment of a Replacement Swap Premium (if any) payable by the Issuer to a replacement swap provider in order to enter into a Replacement Swap Agreement with the Issuer with respect to the Swap Agreement being terminated; and	0.00	0.00
	(iii) third, any surplus on such day to be transferred to the Deposit Account to be applied as Available Revenue Receipts;	0.00	0.00
(e)	following the designation of an Early Termination Date in respect of the Swap Agreement for any reason where the Issuer does not enter into a Replacement Swap Agreement in respect of the Swap Agreement on or around the Early Termination Date of the Swap Agreement and, on the date on which the relevant payment is due, in or towards payment of any termination payment due to the outgoing Swap Provider; and	0.00	0.00





Swap Collateral Account Priority of Payments		
(i) first, in or towards payment of a Replacement Swap Premium (if any) payable by the Issuer to a replacement swap provider in order to enter into a Replacement Swap Agreement with the Issuer with respect to the Swap Agreement; and	0.00	0.00
(ii) second, any surplus remaining after payment of such Replacement Swap Premium to be transferred to the Deposit Account to be applied as Available Revenue Receipts, provided that for so long as the Issuer does not enter into a Replacement Swap Agreement with respect to the Swap Agreement, on each Swap Payment Date, the Issuer (or the Cash Manager on its behalf) will be permitted to withdraw an amount from the Swap Collateral Account (which shall be debited to the Swap Collateral Ledger), equal to the excess of the Swap Provider Swap Amount over the Issuer Swap Amount which would have been paid by the Swap Provider to the Issuer on such Swap Payment Date but for the designation of an Early Termination Date under the Swap Agreement, such surplus to be transferred to the Deposit Account to be applied as Available Revenue Receipts; and provided further that for so long as the Issuer does not enter into a Replacement Swap Agreement with respect to the Swap Agreement on or prior to the earlier of: (A) the Calculation Date immediately before the Interest Payment Date on which the Principal Amount Outstanding of all Collateralised Notes would be reduced to zero (taking into account any Swap Collateral Account Surplus to be applied as Available Revenue Receipts on such Interest Payment Date); or (B) the day on which an Enforcement Notice is given pursuant to Total and	0.00	0.00
Total paid	0.00	0.00





Monthly Investor Report

vaila	ble Funds	This IPD 0.00	Last IPD 0.00
(a)	first, in or towards satisfaction, pro rata and pari passu, according to the respective amounts thereof of:		
	(i) any fees, costs, charges, Liabilities, expenses and all other amounts then due and payable to the Note Trustee, Receiver and any Appointee under the provisions of the Trust Deed and the other Transaction Documents, together with (if payable) VAT thereon as provided therein; and	0.00	0.00
	(ii) any fees, costs, charges, Liabilities, expenses and all other amounts then due and payable to the Security Trustee, Receiver and any Appointee under the provisions of the Deed of Charge and the other Transaction Documents, together with (if payable) VAT thereon as provided therein;	0.00	0.00
(b)	second, in or towards satisfaction, pro rata and pari passu, according to the respective amounts thereof of:		
	(i) any remuneration then due and payable to the Agent Bank, the Registrar and the Paying Agents and any costs, charges, Liabilities and expenses then due and payable to them under the provisions of the Agency Agreement, together with (if payable) VAT thereon as provided therein;		
	Agent Bank	0.00	0.00
	Registrar	0.00	0.00
	Paying Agent	0.00	0.00
	(ii) any amounts then due and payable to the Cash Manager and any fees, costs, charges, Liabilities and expenses then due under the provisions of the Cash Management Agreement, together with VAT (if payable) thereon as provided therein;	0.00	0.00
	(iii) any amounts then due and payable to the Servicer and any fees (including the Servicer Fee), costs, charges, Liabilities and expenses then due under the provisions of the Servicing Agreement, together with VAT (if payable) as provided therein;	0.00	0.00
	(iv) any amounts then due and payable to the Back-Up Servicer Facilitator and any fees, costs, charges, Liabilities and expenses then due under the provisions of the Servicing Agreement, together with (if payable) VAT thereon as provided therein;	0.00	0.00
	(v) any amounts then due and payable to the Corporate Services Provider and any fees, costs, charges, Liabilities and expenses then due and payable to the Corporate Services Provider under the provisions of the Corporate Services Agreement together with (if payable) VAT thereon as provided therein;	0.00	0.00
	(vi) any amounts then due and payable to the Issuer Account Bank and any fees, costs, charges, Liabilities and expenses then due and payable to the Issuer Account Bank under the provisions of the Bank Account Agreement, together with (if payable) VAT thereon as provided therein; and	0.00	0.00
	(vii) if applicable, the fees, costs, liabilities and expenses of the securitisation repository or any other third-party website provider;	0.00	0.00





Canterbury Finance No.5 PLC

			October 202
	Post-Enforcement Priority of Payments		
(c)	third, to pay in or towards satisfaction of any amounts due to the Swap Provider in respect of the Swap Agreement (including any termination payment due and payable by the Issuer to the extent it is not satisfied by any payments by the Issuer to the Swap Provider under the Swap Collateral Account Priority of Payments but excluding, if applicable, any related Hedge Subordinated Amounts);	0.00	0.00
(d)	fourth, to pay, pro rata and pari passu, according to the respective outstanding amounts thereof interest and principal due and payable on the Class A1 Notes and the Class A2 Notes until the Principal Amount Outstanding on the Class A1 Notes and the Class A2 Notes has been reduced to zero;		
	Class A1 Notes Interest	0.00	0.00
	Class A2 Notes Interest	0.00	0.00
	Class A1 Notes Principal	0.00	0.00
	Class A2 Notes Principal	0.00	0.00
(e)	fifth, to pay, pro rata and pari passu, according to the respective outstanding amounts thereof, interest and principal due and payable on the Class Z Notes until the Principal Amount Outstanding on the Class Z Notes has been reduced to zero;		
	Class Z Notes Interest	0.00	0.00
	Class Z Notes Principal	0.00	0.00
(f)	sixth, to pay in accordance with the terms of the Swap Agreement to the Swap Provider in respect of any Hedge Subordinated Amounts (to the extent not satisfied by payment to the Swap Provider by the Issuer of any applicable amount under the Swap Collateral Account Priority of Payments);	0.00	0.00
(g)	seventh, to pay, pro rata and pari passu, according to the respective outstanding amounts thereof, interest and principal due and payable on the Class X Notes until the Principal Amount Outstanding on the Class X Notes has been reduced to zero;		
	Class X Notes Interest	0.00	0.00
	Class X Notes Principal	0.00	0.00
(h)	eighth, to pay the Issuer Profit Amount; and	0.00	0.00
(i)	nineth, on any Interest Payment Date prior to (but excluding) the Optional Redemption Date to pay any excess amounts, pro rata and pari passu as RC1 Payments to the holders of the RC1 Residual Certificates and thereafter to pay any excess amounts, pro rata and pari passu, on such Interest Payment Date, as RC2 Payments to the holders of the RC2 Residual Certificates.		
	RC1 Payments	0.00	0.00
	RC2 Payments	0.00	0.00
	Total paid	0.00	0.00





Canterbury Finance No.5 PLC Monthly Investor Report

	Portfolio Analysis			
Current Balance	Current Balance	Current Balance (%)	Number of Accounts	Number of Accounts (%)
0 <=x< 50,000	189,895.04	0.03%	9	0.29%
50,000 <=x< 100,000	41,093,593.19	5.47%	525	17.18%
100,000 <=x< 150,000	70,412,660.58	9.38%	565	18.49%
150,000 <=x< 200,000	77,739,078.04	10.36%	445	14.56%
200,000 <=x< 250,000	86,175,504.34	11.48%	384	12.57%
250,000 <=x< 300,000	80,960,106.25	10.78%	295	9.65%
300,000 <=x< 350,000	84,585,087.38	11.27%	262	8.57%
350,000 <=x< 400,000	64,705,142.95	8.62%	174	5.69%
400,000 <=x< 450,000	40,430,776.63	5.39%	95	3.11%
450,000 <=x< 500,000	37,926,820.65	5.05%	80	2.62%
500,000 <=x< 550,000	17,226,682.74	2.29%	33	1.08%
550,000 <=x< 600,000	23,127,710.22	3.08%	40	1.31%
600,000 <=x< 650,000	16,235,937.47	2.16%	26	0.85%
650,000 <=x	109,880,718.63	14.64%	123	4.02%
Total	750,689,714.11	100.00%	3,056	100.00%

Original Balance	Current Balance	Current Balance (%)	Number of Accounts	Number of Accounts (%)
0 <=x< 50,000	0.00	0.00%	0	0.00%
50,000 <=x< 100,000	39,704,796.10	5.29%	515	16.85%
100,000 <=x< 150,000	69,587,799.76	9.27%	565	18.49%
150,000 <=x< 200,000	79,457,836.63	10.58%	460	15.05%
200,000 <=x< 250,000	85,770,263.53	11.43%	383	12.53%
250,000 <=x< 300,000	78,791,023.60	10.50%	288	9.42%
300,000 <=x< 350,000	86,357,420.38	11.50%	269	8.80%
350,000 <=x< 400,000	64,432,982.07	8.58%	174	5.69%
400,000 <=x< 450,000	41,330,879.39	5.51%	98	3.21%
450,000 <=x< 500,000	37,315,262.57	4.97%	79	2.59%
500,000 <=x< 550,000	18,150,670.34	2.42%	35	1.15%
550,000 <=x< 600,000	22,524,748.30	3.00%	39	1.28%
600,000 <=x< 650,000	16,756,980.87	2.23%	27	0.88%
650,000 <=x	110,509,050.57	14.72%	124	4.06%
Total	750,689,714.11	100.00%	3,056	100.00%





Monthly Investor Report

	Portfolio Analysis				
Original LTV	Current Balance	Current Balance (%)	Number of Accounts	Number of Accounts (%)	
0% <=x< 70%	97,088,032.76	12.93%	345	11.29%	
70% <=x< 75%	86,646,283.57	11.54%	254	8.31%	
75% <=x< 80%	514,435,772.08	68.53%	2,243	73.40%	
80% <=x< 85%	46,912,424.49	6.25%	186	6.09%	
85% <=x< 90%	5,607,201.21	0.75%	28	0.92%	
90% <=x< 95%	0.00	0.00%	0	0.00%	
95% <=x	0.00	0.00%	0	0.00%	
No Data	0.00	0.00%	0	0.00%	
Total	750,689,714.11	100.00%	3,056	100.00%	
Current LTV	Current Balance	Current Balance (%)	Number of Accounts	Number of Accounts (%)	
0% <=x< 70%	251,226,853.56	33.47%	1,081	35.37%	
70% <=x< 75%	299,221,029.97	39.86%	1,228	40.18%	
75% <=x< 80%	180,746,893.22	24.08%	668	21.86%	
80% <=x< 85%	16,963,852.15	2.26%	69	2.26%	
85% <=x< 90%	2,531,085.21	0.34%	10	0.33%	
90% <=x< 95%	0.00	0.00%	0	0.00%	
95% <=x	0.00	0.00%	0	0.00%	
No Data	0.00	0.00%	0	0.00%	
Total	750,689,714.11	100.00%	3,056	100.00%	
Origination Year	Current Balance	Current Balance (%)	Number of Accounts	Number of Accounts (%)	
2017	8,900,359.72	1.19%	36	1.18%	
2018	17,702,243.93	2.36%	87	2.85%	
2019	26,929,362.43	3.59%	151	4.94%	
2020	15,587,029.28	2.08%	70	2.29%	
2021	454,750,968.73	60.58%	1,841	60.24%	
2022	226,819,750.02	30.21%	871	28.50%	
Total	750,689,714.11	100.00%	3,056	100.00%	





Monthly Investor Report

	Portfolio Analysis				
Original Term (years)	Current Balance	Current Balance (%)	Number of Accounts	Number of Accounts (%)	
0 <=x< 15	54,629,617.07	7.28%	223	7.30%	
15 <=x< 17	31,719,497.73	4.23%	133	4.35%	
17 <=x< 19	22,797,962.39	3.04%	77	2.52%	
19 <=x< 21	105,110,045.23	14.00%	427	13.97%	
21 <=x< 23	16,735,043.30	2.23%	60	1.96%	
23 <=x< 25	28,282,085.57	3.77%	96	3.14%	
25 <=x< 27	377,016,773.96	50.22%	1,547	50.62%	
27 <=x< 29	5,906,239.22	0.79%	22	0.72%	
29 <=x	108,492,449.64	14.45%	471	15.41%	
Total	750,689,714.11	100.00%	3,056	100.00%	
Remaining Term (years)	Current Balance	Current Balance (%)	Number of Accounts	Number of Accounts (%)	
0 <=x< 5	7,520,607.77	1.00%	37	1.21%	
5 <=x< 8	26,334,512.57	3.51%	97	3.17%	
8 <=x< 11	20,708,092.99	2.76%	95	3.11%	
11 <=x< 14	41,987,330.43	5.59%	169	5.53%	
14 <=x< 17	68,599,909.57	9.14%	272	8.90%	
17 <=x< 20	89,833,518.77	11.97%	364	11.91%	
20 <=x< 23	380,336,480.74	50.66%	1,526	49.93%	
23 <=x< 26	10,189,931.68	1.36%	44	1.44%	
26 <=x	105,179,329.59	14.01%	452	14.79%	
Total	750,689,714.11	100.00%	3,056	100.00%	
Repayment Type	Current Balance	Current Balance (%)	Number of Accounts	Number of Accounts (%)	
Repayment	31,705,366.35	4.22%	209	6.84%	
Interest Only	718,984,347.76	95.78%	2,847	93.16%	
Part & Part	0.00	0.00%	0	0.00%	
Total	750,689,714.11	100.00%	3,056	100.00%	





Monthly Investor Report

		Portfolio	Analysis	
Current Interest	Current Balance	Current Balance (%)	Number of Accounts	Number of Accounts (%)
0.00% <=x< 2.50%	227,590.61	0.03%	2	0.07%
2.50% <=x< 3.00%	0.00	0.00%	0	0.00%
3.00% <=x< 3.25%	51,472,793.62	6.86%	167	5.46%
3.25% <=x< 3.50%	136,559,722.83	18.19%	446	14.59%
3.50% <=x< 3.75%	336,372,631.56	44.81%	1,442	47.19%
3.75% <=x< 4.00%	178,154,456.33	23.73%	770	25.20%
4.00% <=x< 4.25%	10,640,241.59	1.42%	38	1.24%
4.25% <=x< 4.50%	20,979,246.75	2.79%	80	2.62%
4.50% <=x< 4.75%	1,315,538.54	0.18%	3	0.10%
4.75% <=x< 5.00%	1,654,908.53	0.22%	10	0.33%
5.00% <=x	13,312,583.75	1.77%	98	3.21%
Total	750,689,714.11	100.00%	3,056	100.00%
Current Margin	Current Balance	Current Balance (%)	Number of Accounts	Number of Accounts (%)
0.00% <=x< 2.50%	11,734,685.43	1.56%	87	2.85%
2.50% <=x< 3.00%	139,543.97	0.02%	1	0.03%
3.00% <=x< 3.25%	51,472,793.62	6.86%	167	5.46%
3.25% <=x< 3.50%	136,559,722.83	18.19%	446	14.59%
3.50% <=x< 3.75%	336,372,631.56	44.81%	1,442	47.19%
3.75% <=x< 4.00%	178,154,456.33	23.73%	770	25.20%
4.00% <=x< 4.25%	10,640,241.59	1.42%	38	1.24%
4.25% <=x< 4.50%	20,979,246.75	2.79%	80	2.62%
4.50% <=x< 4.75%	1,315,538.54	0.18%	3	0.10%
4.75% <=x< 5.00%	1,654,908.53	0.22%	10	0.33%
5.00% <=x	1,665,944.96	0.22%	12	0.39%
Total	750,689,714.11	100.00%	3,056	100.00%





Monthly Investor Report

	Portfolio Analysis				
Interest Rate Type	Current Balance	Current Balance (%)	Number of Accounts	Number of Accounts (%)	
SVR	11,646,638.79	1.55%	86	2.81%	
Fixed	739,043,075.32	98.45%	2,970	97.19%	
Total	750,689,714.11	100.00%	3,056	100.00%	
Arrears Multiple	Current Balance	Current Balance (%)	Number of Accounts	Number of Accounts (%)	
x <=0	718,930,015.12	95.77%	2,954	96.66%	
0 <x< 1<="" td=""><td>4,644,489.33</td><td>0.62%</td><td>17</td><td>0.56%</td></x<>	4,644,489.33	0.62%	17	0.56%	
1 <=x< 2	12,949,431.43	1.73%	35	1.15%	
2 <=x<3	3,424,793.45	0.46%	10	0.33%	
3 <=x	10,740,984.78	1.43%	40	1.31%	
Total	750,689,714.11	100.00%	3,056	100.00%	
Self-Certified Product	Current Balance	Current Balance (%)	Number of Accounts	Number of Accounts (%)	
Yes	0.00	0.00%	0	0.00%	
No	750,689,714.11	100.00%	3,056	100.00%	
No Data	0.00	0.00%	0	0.00%	
Total	750,689,714.11	100.00%	3,056	100.00%	
Valuation Type	Current Balance	Current Balance (%)	Number of Accounts	Number of Accounts (%)	
Full, Internal and External	750,689,714.11	100.00%	3,056	100.00%	
Desktop	0.00	0.00%	0	0.00%	
Total	750,689,714.11	100.00%	3,056	100.00%	





Monthly Investor Report

	Portfolio Analysis				
Region	Current Balance	Current Balance (%)	Number of Accounts	Number of Accounts (%)	
East	63,427,498.54	8.45%	284	9.29%	
East Midlands	34,284,212.16	4.57%	198	6.48%	
London	318,590,946.74	42.44%	808	26.44%	
North East	12,359,223.70	1.65%	107	3.50%	
North West	64,324,972.10	8.57%	459	15.02%	
Scotland	0.00	0.00%	0	0.00%	
South East	113,552,543.00	15.13%	415	13.58%	
South West	48,717,292.46	6.49%	196	6.41%	
Wales	19,547,019.30	2.60%	123	4.02%	
West Midlands	50,352,906.15	6.71%	289	9.46%	
Yorkshire and the Humbe	25,533,099.96	3.40%	177	5.79%	
Total	750,689,714.11	100.00%	3,056	100.00%	
Seasoning (years)	Current Balance	Current Balance (%)	Number of Accounts	Number of Accounts (%)	
0 <=x< 1	0.00	0.00%	0	0.00%	
1 <=x< 2	0.00	0.00%	0	0.00%	
2 <=x< 3	388,771,789.09	51.79%	1,478	48.36%	
4 <=x	361,917,925.02	48.21%	1,578	51.64%	
Total	750,689,714.11	100.00%	3,056	100.00%	
Employment Type	Current Balance	Current Balance (%)	Number of Accounts	Number of Accounts (%)	
Self Employed	194,573,513.60	25.92%	704	23.04%	
Employed	101,989,499.19	13.59%	407	13.32%	
Other	454,126,701.32	60.49%	1,945	63.65%	
Total	750,689,714.11	100.00%	3,056	100.00%	





Monthly Investor Report

October 2024

Portfolio Analysis

First-time Buyer	Current Balance	Current Balance (%)	Number of Accounts	Number of Accounts (%)
Yes	0.00	0.00%	0	0.00%
No	0.00	0.00%	0	0.00%
No Data	750,689,714.11	100.00%	3,056	100.00%
Total	750,689,714.11	100.00%	3,056	100.00%

Date	30/09/2024	Weighted Average Seasoning (yrs)	3.16
Current Balance	750,689,714.11	Weighted Average Remaining Maturity (yrs)	20.44
Number of Accounts	3,056	Buy To Let	750,689,714.11
Average Loan Balance	245,644.54	Interest Only	718,984,347.76
Maximum Loan Balance	1,485,986.89	Weighted Average Original LTV	74.08%
Weighted Average Interest Rate	3.77%	Weighted Average Current LTV	70.67%
Weighted Average Mortgage Margin	3.60%		





DISCLAIMER

U.S. Bank Global Corporate Trust Limited is a limited company registered in England and Wales having the registration number 05521133 and a registered address of 125 Old Broad Street, Fifth Floor, London, EC2N 1AR. U.S. Bank Global Corporate Trust Limited, Dublin Branch is registered in Ireland with the Companies Registration Office under Reg. No. 909340 with its registered office at Block F1, Cherrywood Business Park, Cherrywood, Dublin 18, Ireland D18 W2X7. U.S. Bank Global Corporate Trust Limited is a Trust Corporation and not a banking institution and is not authorised to carry on banking business in the United Kingdom, Ireland or any other jurisdiction.